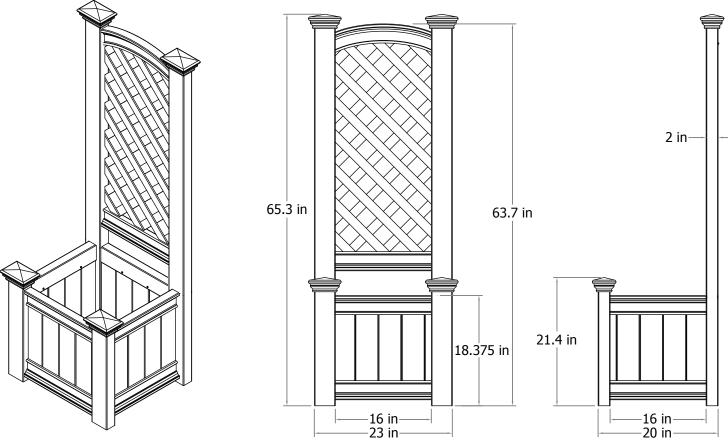
ASSEMBLY INSTRUCTIONS

The Kensington Planter Box & Trellis





Please read through before starting assembly.

Check Box for These Contents

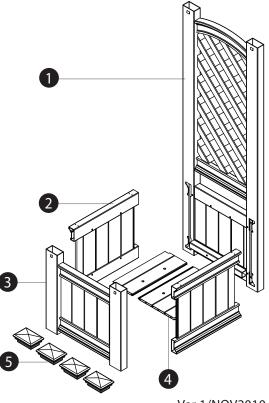
In the event of missing or defective parts please call our customer service dept. at **1 800 282 9346, ext #20** (Mon. to Fri. 8:00 AM to 4:00 PM EST).

- 1. Pre-Assembled Back Panel with Trellis (1)
- 2. Pre-Assembled Side Panels (2)
- 3. Pre-Assembled Front & Back Wall Panels with Posts Connected (1)
- 4. Floor Panels (2)
- 5. Post Caps (4)
- 6. 2 1/2" Stainless Steel Screws (4)
- 7. 1 1/2" Stainless Steel Screws (8)

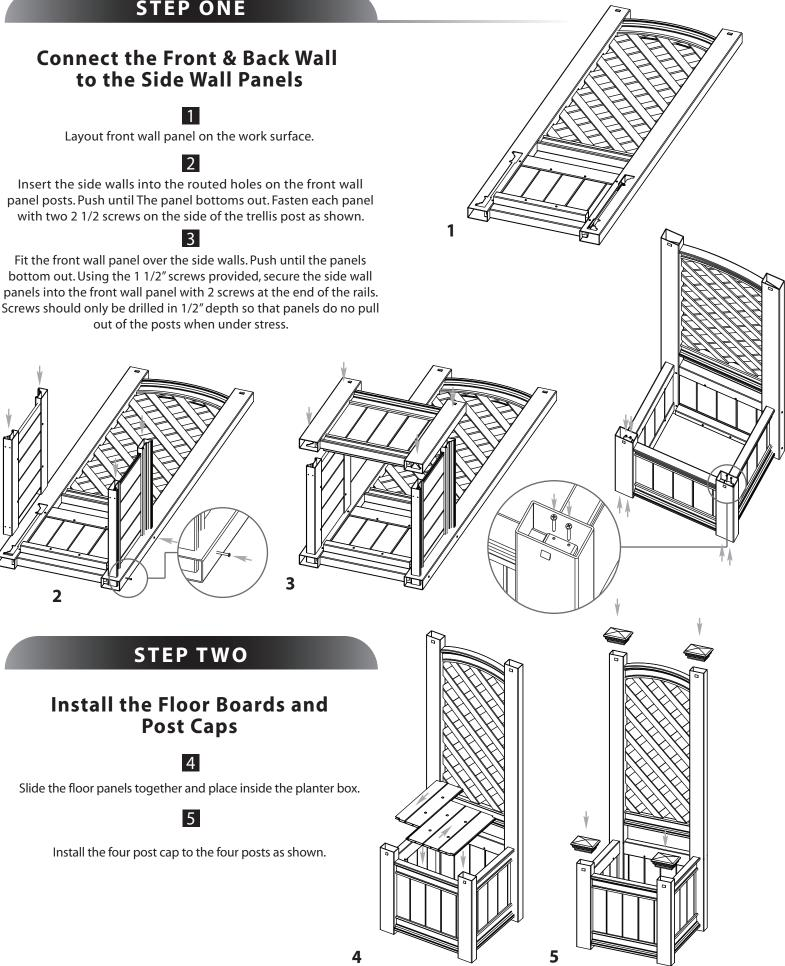
General Information

- Read Instructions through carefully before beginning assembly.
- When assembling components, place on a non-abrasive surface *(i.e. shipping box)* to avoid scratching.
- We recommend an area approx 4'x 8' for unobstructed assembling.
- You should not need to use excessive force when assembling components.





STEP ONE



1915 Dove St., Port Huron MI USA 48060 Toll Free Phone: 1 800 282 9346 Toll Free Fax: 1 877 464 9286

www.edenarbors.com